# PRODUCT GUIDE

AIR POWERED PUMP TECHNOLOGY MANUFACTURED IN JAPAN





# ABOUT YAMADA...

ACID

Yamada Europe B.V.

Aquamarijnstraat 50 7554 NS Hengelo The Netherlands

Phone +31 (0)74-242 2032 Fax +31 (0)74-242 1055

E-mail: sales@yamada-europe.com Web: www.vamada-europe.com Yamada Corporation has been a leading producer of industrial equipment since 1905, and for pneumatic pumps for over 77 years. As a leader in pneumatic pumping technology, Yamada is known in many industries worldwide for its innovative products, superior quality and unmatched reliability. Yamada has an impressive history of delivering new products and solving customer problems which confirm Yamada's position as the industry leader.

Yamada's reputation for manufacturing top quality products, allied with continuing efforts in research and development have created a strong foundation for market leadership. As an ISO 9001 certified corporation, stringent quality procedures are followed throughout the manufacturing process, including liquid testing of every pump prior to shipping.

Yamada Corporation has its primary headquarters in Tokyo, Japan, with manufacturing based in Sagamihara City. Assembly facilities are located in Chicago, Illinois, USA and Hengelo, The Netherlands; an office in Thailand; and Shanghai is covering the emerging markets of China. These offices are supportcenters for over 400 Yamada distributors worldwide.

Yamada Europe B.V., a wholly owned subsidiary of Yamada Corporation, was established in 1986 to provide sales and service and support for Europe, the Middle East and Africa, through a highly trained network of distributors.

Our professional staff provides:

- Customer service
- Product training
- Research & development
- Parts and service for all Yamada pumps
- Application engineering
- Industry knowledge

With a wide customer network, Yamada is in position to service the global market needs worldwide. Contact Yamada Europe for the closest distributor location.

We build our pumps with quality and innovation. This is the cornerstone of the Yamada design and manufacturing process.

For additional information, product literature, and drawings please visit www.yamada-europe.com or contact our sales team at +31 (0)74-24 220 32.




# CONTENTS

Engineered to Perform
Air Valve Technology 5
Ten Features of a Yamada Diaphragm Pump 6
ATEX 6
Understanding Performance Curves
NDP-5 Series Pumps 7
DP-10/15 Series Pumps
NDP-15 Series Pumps 10
NDP-20 Series Pumps 12
NDP-25 Series Pumps 14
NDP-40 Series Pumps
NDP-50 Series Pumps
NDP-80 Series Pumps
Dimensional Drawings
Global Series
G15 Series Pumps
G25 Series Pumps
High Pressure 2:1 Pumps 32
Manifold Options 32
XDP Series Pumps
Powder Series Pumps
Drum Series Pumps 34
Drum Kits G-serie
FDA Compliant Pumps
DM(B)(X) Series Pumps
FR-L Units
NDP-32 Serie Pump
Connection Types
Muffler Options
Solids Handling Pump
Liquid Level Controller
Dry-Run Detection
Pulsation Dampeners 40
Pump Diaphragms 41
Min/Max Fluid Temperature to Pump 41
Optional Coatings
Installation
Additional Options

AIR POWERED PUMP TECHNOLOGY MANUFACTURED IN JAPAN - WWW.YAMADA-EUROPE.COM 3

# ENGINEERED TO PERFORM



#### Fully bolted leak free mating surfaces

All Yamada pumps incorporate registered fit bolted construction, which simplifies reassembly after maintenance. No leakprone clamp bands are utilized.

#### One air valve fits all

The NDP-40, 50 & 80 series pumps utilize one common air valve assembly, reducing parts inventory and assembly confusion. The NDP-20 & 25 have a common air valve as well. One air valve concept is used in all Yamada NDP series pumps!

#### **Outside accessible**

Inspection or maintenance of every Yamada air valve can be performed without removing the pump from service.

#### **Pilot valve**

Unique design is an individual modular pilot valve that actuates the air valve. It is maintenance- free, with no cumbersome snap rings or lubricated dynamic o-rings to replace or repair.

#### **Diaphragm dynamics**

Extensive research has led to the development of an optimal stroke length that maximizes diaphragm life and performance while minimizing downtime and maintenance costs.

NDP-series plastic pumps are made of reinforced plastic composite, what helps to reduce the fluctuations in torque values of the bolts to the minimum. It simplifies the assembly with actual torque values and has a positive influence on reducing the leak paths. NDP-series PVDF and POM pumps are made of conductive PVDF and POM, what allows to use them in ATEX environments.

### **BUILT TO LAST**

# AIR VALVE TECHNOLOGY



Air valve technology is the heart of the air-powered double diaphragm pump and determines reliability. Yamada holds three patents on its field proven valve and enjoys a superior reputation throughout the industry.

#### **Unified Air Valve Concept**

To simplify, Yamada offers two common size air valve assemblies within five sizes of pumps (3/4" & 1" pumps and 1-1/2" 2" & 3" pumps) further reducing reassembly confusion and parts inventory. We try to unify to reduce multiple air valve designs and revisions. Whether your pumps are functioning continuously or intermittently; at high or low pressure; using dirty or clean air; Yamada offers one field proven design.

#### Truly Non-Lubricated Air Valve

The patented air valve on all NDP series pumps never requires lubrication or pre-packing. The advanced design eliminates the need for external lubrication which can lead to pumpage contamination and maintenance headaches. Yamada is proud to be the originator of non-lubricated air valve technology for air-powered double diaphragm pumps.

#### **Component Replaceable**

All Yamada air valves can be restored with individual components, without requiring complete valve and housing replacement.

#### Non-Stalling

A patented non-centering, spring-assisted shifter is incorporated into every NDP Series pump, ensuring a positive shift every time.

The 304 stainless steel C-springs provide exceptional durability and longevity and are tested to last over **300 million cycles!** The spring assist also aides in long dead head (closing a valve in the discharge without closing the air pressure) applications for reliable startup.



Common-size air valve assemblies reduce parts confusion.



Air Valve fits NDP-20 (3/4") NDP-25 (1") Series Pumps

Air Valve fits NDP-40 (1-1/2") NDP-50 (2") NDP-80 (3") Series Pumps



For additional information on Yamada products and services, visit www.yamada-europe.com

# TEN FEATURES OF A YAMADA DIAPHRAGM PUMP

- 1. Handles a wide variety of fluids with high solids content: No close fitting or rotating parts so liquid with high solids content and/or size can be easily pumped.
- 2. Self Priming: The Yamada pump design (incorporating internal check valves) allows for high suction lift even at dry start-up and with heavier fluids.
- 3. Ability to run dry: No close fittings or sliding parts are at risk-the pump can run dry without damage.
- 4. Variable flow rate and discharge pressure: Yamada pumps will run at any setting within their operating range simply by adjusting the air inlet pressure and system conditions. One pump can fit a broad spectrum of applications.
- 5. Portable/Simple Installation: Yamada pumps transport easily to the application site. Simply connect your air supply line and liquid lines; the pump is ready to perform. There are no complex controls to install and operate.

- 6. Dead Head: Because the discharge pressure can never exceed air inlet pressure, the discharge line can be closed with no damage or wear. The pump will simply slow down and stop.
- 7. Shear Sensitive: The gentle nature and minimal parts contact with the liquid makes Yamada pumps an excellent choice for shear sensitive fluids.
- 8. Explosion Proof: Yamada pumps are operated by compressed air, therefore, they are intrinsically safe.
- 9. Submersible: If external components are compatible– Yamada pumps can be submerged in the liquid by simply running the exhaust line above the liquid level.
- 10. Pumping efficiency remains constant: There are no rotors, gears, or pistons, which wear over time and lead to the gradual decline in performance/flow rate.

For additional information on Yamada products & services, visit www.yamada-europe.com.

### ATEX

Yamada offers also pumps and dampeners according ATEX 114 Explosion safety guidelines. For additional information please contact our sales team at +31 (0)74-24 220 32



### UNDERSTANDING PERFORMANCE CURVES

To determine compressed air requirements and proper size for a Yamada Air-powered Double Diaphragm Pump, two elements of information are required:

- 1. Required Flow Rate (I/min or GPM)
- 2 Total Dynamic Head (back pressure)

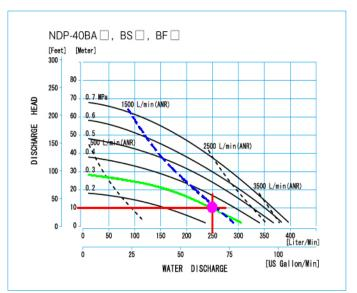
10 m water height is 1 Bar (0,1 MPa) back pressure. As an example, consider an NDP-40 Series Pump with rubber diaphragms performance curve. Pump pumping at 250 l/min (66 GPM) () at 10 m (33 Feet) (--) back pressure.

Point "•" on the performance curve is where the desired Flow Rate (I/min or GPM) and Total Dynamic Head points intersect. This point determines compressed air requirements for the particular pump.

At performance point "•", the pump will require approximately 3 Bar (0,3MPa or 45 PSI) air inlet pressure.

To arrive at this figure, follow the solid curve (-) to the left to read the air pressure rating in MPa.

By looking at the dashed line (....), it is determined the pump will require approximately 1500 l/min of air volume.



0,1 MPa	= 1 Bar
1 Bar	= 14,5 PSI
11	= 0,26 Gallon (gal.)
1 m	= 3,28 Feet (ft.)
1 m³/h	= 0,58 SCFM
1000 l/min	= 34 SCFM
SCFM	= Standard Cubic Feet Per Minute

# NDP-5 SERIES

Maximum Capacity 11,7 l/min (3,1 GPM) Port Size 1/4" (5 mm)



#### NDP-5 Polypropylene

Dimensions: 156 mm W x 152 mm H Net Wt.: 1,36 kg Shipping Wt.: 1,81 kg

#### NDP-5 Conductive Kynar®

Dimensions: 156 mm W x 152 mm H Net Wt.: 1,67 kg Shipping Wt.: 2,1 kg





NDP-5 Stainless Steel Dimensions:

155 mm W x 149 mm H Net Wt.: 2,68 kg Shipping Wt.: 3,1 kg

#### NDP-5 Aluminum

Dimensions: 155 mm W x 149 mm H Net Wt.: 1,5 kg Shipping Wt.: 1,9 kg

## Port Dimensions

NDP-5 SPECIFICATIONS

Intake & discharge connection:	1/4" 5 mm Female Rc
Air inlet (incl. ball valve):	1/4" 5 mm Female Rc
Air exhaust (internal silencer):	3/8" 10 mm Female Rc

**Air Supply Pressure (All Models)** 1,4 – 7 Bar (0,14 – 0,7 MPa)

Discharge Volume Per Cycle 29 cc

Maximum Cycles Per Minute: 400

#### Maximum Dry Suction Lift: 1,5 m

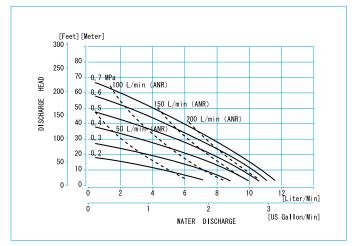
Air Motor

Standard: Ryton® air motor

#### **Model Number Nomenclature**

Polypropylene (PPG)	NDP-5FPT
Conductive Kynar® (PVDF)	NDP-5FVT
Conductive Acetal (POM)	NDP-5FDT
Aluminum (ADC-12)	NDP-5FAT
Stainless Steel (316)	NDP-5FST

#### NDP-5 serie Performance Curve





P-10 SERIES / DP-15 SERIES num Capacity 22 l/min Maximum Capacity 28 l/min

Maximum Capacity 22 l/min Port Size 3/8" (10 mm)

Port Size 1/2" (15 mm)



**DP-10 Polypropylene** Dimensions: 196 mm W x 196 mm H Net Wt.: 3,1 kg Shipping Wt.: 4,0 kg









**DP-10 Stainless Steel** Dimensions: 186 mm W x 241 H Net Wt.: 5,3 kg Shipping Wt.: 6,2 kg



#### **DP-10 Aluminum**

Dimensions: 186 mm W x 241 mm H Net Wt.: 3,6 kg Shipping Wt.: 4, 5 kg

### DP-10 / DP-15 SERIES SPECIFICATIONS

#### **DP-10 Port Dimensions**

Intake & discharge connection:	
Polypropylene (PPG)	3/8" 10 mm Female Rc
Aluminum (ADC-12)	3/8" 10 mm Female Rc
Stainless Steel (316)	3/8" 10 mm Female Rc

#### **DP-15 Port Dimensions**

Intake & discharge connection:	
Polypropylene (PPG)	1/2" 15 mm Female Rc
Conductive Acetal (POM)	1/2" 15 mm Female Rc

#### Air Inlet/Exhaust

Air inlet (incl. ball valve):	1/4" 5 mm Female Rc
Air exhaust (incl. silencer):	3/8" 10 mm Female Rc

#### Air Supply Pressure (All Models)

1,4 – 7 Bar (0,14 – 0,7 MPa)

#### Discharge Volume Per Cycle

DP-10: 76 cc DP-15: 93 cc

#### Maximum Cycles Per Minute All diaphragms: 300

#### Maximum Size Solid 1,0 mm (1/32")

#### Maximum Dry Suction Lift All diaphragms: 3 m

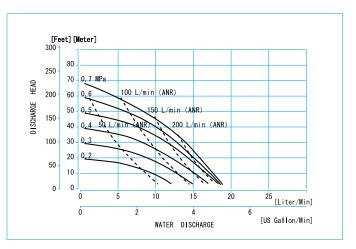
#### **Air Motors**

Standard: Aluminum Optional: Teflon®-coated

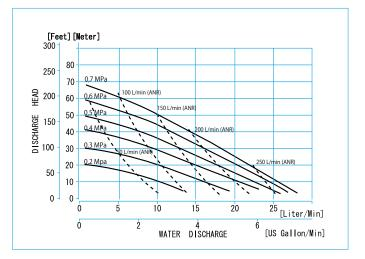
#### Notes:

Hytrel®-fitted pumps include Buna-N wetted o-rings. Santoprene®-fitted pumps include EPDM wetted o-rings.

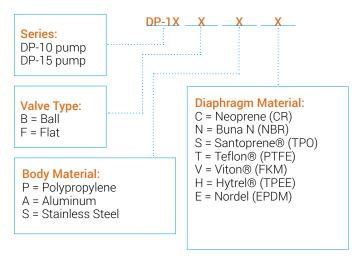
#### **DP-10 Series Performance Curve**



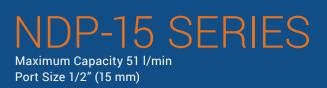
#### **DP-15 Series Performance Curve**



#### **Model Number Nomenclature**



DP-15 standard with flat valves. Ball valve is optional. Additional options listed on page 41.



#### NDP-15 Conductive Kynar®

Dimensions: 220 mm W x 298 mm H Net Wt.: 4,3 kg Shipping Wt.: 5,0 kg





NDP-15 Polypropylene Dimensions: 220 mm W x 298 mm H Net Wt.: 3,5 kg Shipping Wt.: 4,3 kg

#### NDP-15 Aluminum Dimensions: 220 mm W x 272 mm H Net Wt.: 4,0 kg Shipping Wt.: 5,0 kg



#### NDP-15 Stainless Steel

Dimensions: 212 mm W x 246,4 mm H Net Wt.: 6,2 kg Shipping Wt.: 7,0 kg



### NDP-15 SERIES SPECIFICATIONS

#### **Port Dimensions**

Intake & discharge connection:	
Polypropylene (PPG)	1/2" 15 mm Female Rc
Conductive Kynar® (PVDF)	1/2" 15 mm Female Rc
Conductive Acetal (POM)	1/2" 15 mm Female Rc
Aluminum (ADC-12)	1/2" 15 mm Female Rc
Stainless Steel (316)	1/2" 15 mm Female Rc

#### Air Inlet/Exhaust

Air inlet (incl. ball valve):	1/4" 5 mm Female Rc
Air exhaust (internal silencer):	3/8" 10 mm Female Rc

#### Air Supply Pressure (All Models)

1,4 - 7 Bar (0,14 - 0,7 MPa)

**Discharge Volume Per Cycle** 128 cc

#### **Maximum Cycles Per Minute** All diaphragms: 400

#### **Maximum Size Solid**

1,0 mm (1/32")

#### **Maximum Dry Suction Lift**

Flat-type check valve: 2,4 m Ball-type check valve: 1,5 m

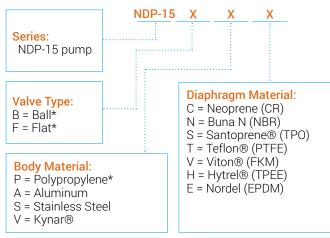
#### Air Motor

Standard: Ryton® air motor

#### Notes:

Hytrel®-fitted pumps include Buna-N wetted o-rings. Santoprene®-fitted pumps include EPDM wetted o-rings. Kynar® (PVDF) pumps fitted with Santoprene®, Hytrel®, or Teflon<sup>®</sup> include Teflon<sup>®</sup> o-rings. Flat valves are standard PTFE.

#### Model Number Nomenclature

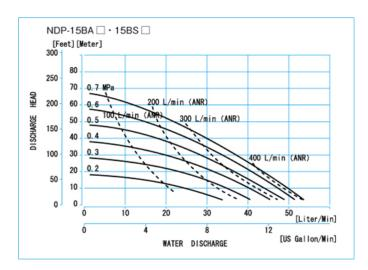


\* Flat valves standard for NDP-15 Plastic pumps

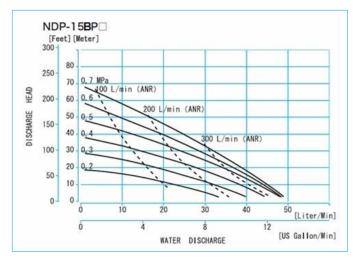
\* Ball valves optional for PPG pumps NDP-15 only

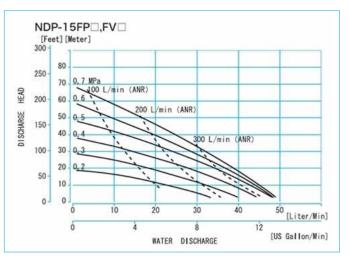
Additional options listed on page 41.

#### **Metal Pump Performance Curve**



#### **Plastic Pump Performance Curve**





### NDP-20 SERIES Maximum Capacity 120 I/min Port Size 3/4" (20 mm)



NDP-20 Aluminum

Dimensions: 249 mm W x 320 mm H Net Wt.: 9,0 kg Shipping Wt.: 10,4 kg NDP-P20 Polypropylene-Rc Dimensions: 316 mm W x 368 mm H Net Wt.: 8,2 kg Shipping Wt.: 10,2 kg



NDP-P20 Polypropylene–DN Flange Dimensions: 316 mm W x 375 mm H Net Wt.: 8,2 kg Shipping Wt.: 10,2 kg



NDP-20 Stainless Steel Dimensions: 249 mm W x 320 mm H Net Wt.: 13,9 kg Shipping Wt.: 14,5 kg



### NDP-20 SERIES SPECIFICATIONS

#### **Port Dimensions**

Port Dimensions	
Intake & discharge connection:	
Polypropylene (PPG)	3/4" 20 mm Female Rc
Aluminum (ADC-12)	3/4" 20 mm Female Rc
Stainless Steel (316)	3/4" 20 mm Female Rc
Air inlet (incl. ball valve):	3/8" 10 mm Female Rc
Air exhaust (incl. silencer):	3/4" 20 mm Female Rc
DN & ANSI Flange also available—consult Yamada.	

Notes: Flange connections are equivalent to DN 20 PN 10 and JIS 10K 20A and ANSI 150 3/4 B  $\,$ 

#### Air Supply Pressure (All Models)

1,4 – 7 Bar (0,14 – 0,7 MPa)

#### **Discharge Volume Per Cycle**

Rubber diaphragm: 615 cc PTFE diaphragm: 539 cc

#### Maximum Cycles Per Minute

Rubber diaphragm: 195 PTFE diaphragm: 195

#### Maximum Size Solid

2,0 mm (1/16")

#### **Maximum Dry Suction Lift**

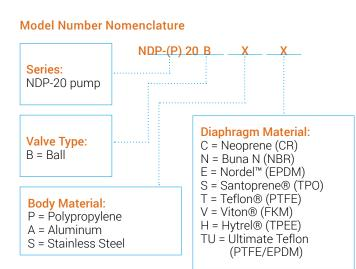
Rubber-fitted pump capability: 5,5 m

#### **Air Motors**

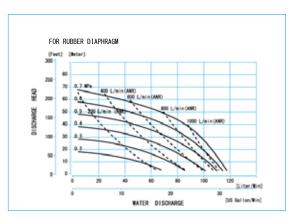
Metal pumps standard with aluminum motor. Options for aluminum motor: Teflon®-coated protection Plastic pumps standard with PPG motor. PPG motor also optional for metal pumps.


#### Notes:

Hytrel®-fitted pumps include Buna-N wetted o-rings. Santoprene®-fitted pumps include EPDM wetted o-rings.

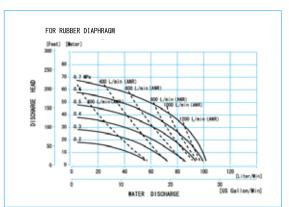


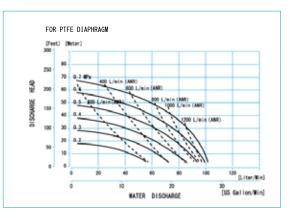
#### **Metal Pump Performance Curve**





#### **Plastic Pump Performance Curve**





Additional options listed on page 41.

NDP-25 SERIES Maximum Capacity 170 l/min Port Size 1" (25 mm)

#### NDP-P25 Polypropylene -Rc

Dimensions: 366 mm W x 429 mm H Net Wt.: 10,9 kg Shipping Wt.: 12,6 kg





NDP-25 Conductive Kynar®-Rc Dimensions: 366 mm W x 429 mm H Net Wt.: 13,4 kg Shipping Wt.: 15,0 kg



NDP-P25 Polypropylene –DN Flange Dimensions: 366 mm W x 422 mm H Net Wt.: 10,9 kg Shipping Wt.: 12,6 kg NDP-P25 Kynar®-DN Flange Dimensions: 366 mm W x 442 mm H Net Wt.: 13,4 kg Shipping Wt.: 15,0 kg



#### NDP-25 Aluminum

Dimensions: 287 mm W x 383 mm H Net Wt.: 13,0 kg Shipping Wt.: 14,0 kg

#### NDP-25 Stainless Steel

Dimensions: 287 mm W x 383 mm H Net Wt.: 19,9 kg Shipping Wt.: 21,0 kg

#### NDP-25 Cast Iron

Dimensions: 287 mm W x 383 mm H Net Wt.: 19,9 kg Shipping Wt.: 21,0 kg



### NDP-25 SERIES SPECIFICATIONS

#### **Port Dimensions**

Intake & discharge connection:	
Polypropylene (PPG)	1" 25 mm Female Rc
Conductive Kynar® (PVDF)	1" 25 mm Female Rc
Aluminum (ADC-12)	1" 25 mm Female Rc
Stainless Steel (316)	1" 25 mm Female Rc
Cast Iron	1" 25 mm Female Rc
Air inlet (incl. ball valve):	3/8" 10 mm Female Rc
Air exhaust (incl. silencer):	3/4" 20 mm Female Rc
DN & ANSI Flange also available—consult Yamada.	

Notes: Flange connections are equivalent to DN 25 PN 10 and JIS 10K 25A

#### Air Supply Pressure (All Models)

1,4 - 7 Bar (0,14 - 0,7 MPa)

#### **Discharge Volume Per Cycle**

Rubber diaphragm: 833 cc PTFE diaphragm: 787 cc

#### Maximum Cycles Per Minute

Rubber diaphragm: 210 PTFE diaphragm: 210

#### **Maximum Size Solid**

4,8 mm (3/16")

#### **Maximum Dry Suction Lift**

Rubber-fitted pump capability: 5,5 m

#### Air Motors:

Metal pumps standard with aluminum motor. Options for aluminum motor: Teflon®-coated protection Plastic pumps standard with PPG motor. PPG motor also optional for metal pumps. Anodic coated aluminum motor for ATEX conform PVDF pump.

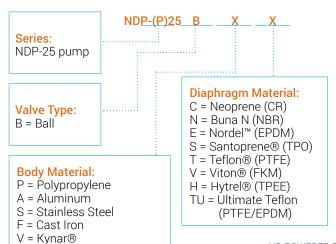
#### Notes:

Hytrel®-fitted pumps include Buna-N wetted o-rings. Santoprene®-fitted pumps include EPDM wetted o-rings. Kynar® (PVDF) pumps:

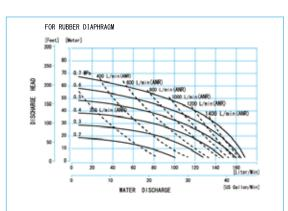
fitted with Santoprene  $\ensuremath{^{\circledcirc}}$  includes: santoprene balls and PTFE o-rings.

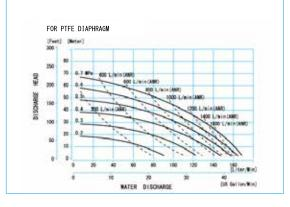
fitted with Hytrel® includes: hytrel balls and PTFE o-rings.

#### Model Number Nomenclature

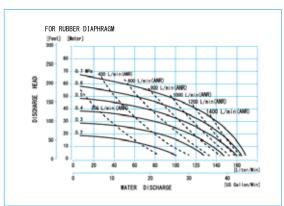


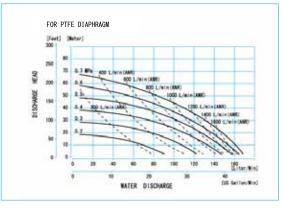
#### Metal Pump Performance Curve





#### **Plastic Pump Performance Curve**





Additional options listed on page 41.

### NDP-40 SERIES Maximum Capacity 405 I/min

Port Size 1-1/2" (40 mm)



Dimensions: 405 mm W x 752 mm H Net Wt.: 27,0 kg Shipping Wt.: 35,5 kg





NDP-40 Aluminum Dimensions: 412 mm W x 710 mm H Net Wt.: 29,0 kg Shipping Wt.: 38,0 kg

NDP-40 Stainless Steel Dimensions: 411 mm W x 705 mm H Net Wt.: 43,0 kg Shipping Wt.: 51,5 kg



NDP-40 Conductive Kynar® (PVDF) Dimensions: 405 mm W x 752 mm H Net Wt.: 32,0 kg Shipping Wt.: 40,5 kg

NDP-40 Cast Iron

Dimensions: 411 mm W x 704 mm H Net Wt.: 47,0 kg Shipping Wt.: 55,5 kg

ANSI 150 FLANGE AVAILABLE ON POLYPROPYLENE, ALUMINUM, STAINLESS STEEL AND KYNAR PUMPS.



### NDP-40 SERIES SPECIFICATIONS

#### **Port Dimensions**

Intake & discharge connection:		
Polypropylene (PPG)	1-1/2" 40 mm DN40 PN10	
Conductive Kynar® (PVDF)	1-1/2" 40 mm DN40 PN10	
Aluminum(ADC-12)	1-1/2" 40 mm DN40 PN10	
(Combi Flange with tap	pped 1-1/2" 40 mm Female Rc)	
Electro-Polished		
Stainless Steel (316)	1-1/2" 40 mm DN40 PN10	
Cast Iron	1-1/2" 40 mm Female Rc	
Air inlet (incl. ball valve):	1/2" 15 mm Female Rc	
Air exhaust (incl. silencer):	1" 25 mm Female Rc	
Notes: Flange connections are equivalent to DN 40 PN 10 and JIS 10K 40A		

#### Air Supply Pressure (All Models)

1,4 - 7 Bar (0,14 - 0,7 MPa)

#### Discharge Volume Per Cycle

Rubber diaphragm: 2,74 liters PTFE diaphragm: 1,40 liters

#### Maximum Cycles Per Minute

Rubber diaphragm: 148 PTFE diaphragm: 270

#### Maximum Size Solid

7,0 mm (9/32")

#### Maximum Dry Suction Lift

Rubber-fitted pump capability: 5,5 m

#### Air Motor

Standard: Aluminum Optional: Teflon®-coated

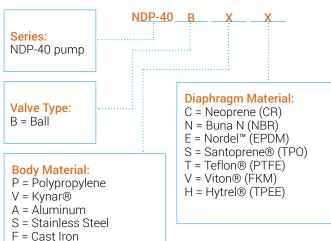
#### Notes:

Hytrel®-fitted pumps include Buna-N wetted o-rings. Santoprene®-fitted pumps include EPDM wetted o-rings. Kynar® (PVDF) pumps:

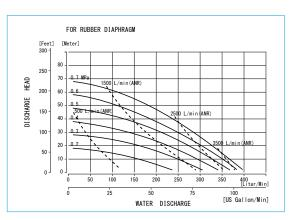
fitted with Santoprene  $\ensuremath{^{\circ}}$  includes: santoprene balls and PTFE o-rings.

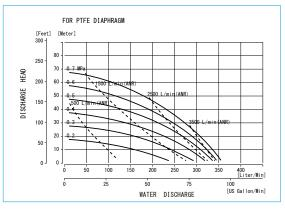
fitted with Hytrel® includes: hytrel balls and PTFE o-rings.

#### Model Number Nomenclature

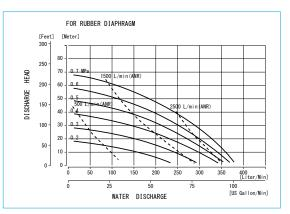


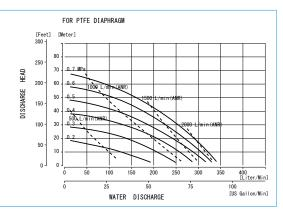
#### Metal pump Performance Curve





#### Plastic Pump Performance Curve





Additional options listed on page 41.

### NDP-50 SERIES Maximum Capacity 620 I/min

Port Size 2 Inch (50 mm)



#### NDP-50 Cast-iron

**Dimensions**: 450 mm W x 776 mm H **Net Wt**.: 64,0 kg **Shipping Wt**.: 76,0 kg

NDP-50 Conductive Kynar® (PVDF) Dimensions: 472 mm W x 821 mm H Net Wt.: 42,0 kg Shipping Wt.: 54,0 kg



NDP-P50 Polypropylene Dimensions: 472 mm W x 821 mm H Net Wt.: 37,0 kg Shipping Wt.: 49,0 kg

NDP-50 Aluminum Dimensions:

Net Wt.: 36,0 kg Shipping Wt.: 48,0 kg

Dimensions:

Net Wt.: 63,0 kg Shipping Wt.: 75,0 kg

452 mm W x 779 mm H

NDP-50 Stainless Steel

450 mm W x 782 mm H





### NDP-50 SERIES SPECIFICATIONS

#### **Port Dimensions**

Intake & discharge connection:	
Polypropylene (PPG)	2" 50 mm DN50 PN10
Conductive Kynar® (PVDF)	2" 50 mm DN50 PN10
Aluminum (ADC-12)	2" 50 mm DN50 PN10
(Combi Flange with t	apped 2" 50 mm Female Rc)
Electro-Polished	
Stainless Steel (316)	2" 50 mm DN50 PN10
Cast Iron	2" 50 mm Female Rc
Air inlet (incl. ball valve):	3/4" 20 mm Female Rc
Air exhaust (incl. silencer):	1" 25 mm Female Rc
Notes: Flange connections are equivalent to DN 50 PN 10 and	
JIS 10K 50A and ANSI 150 2	

#### Air Supply Pressure (All Models)

1,4 - 7 Bar (0,14 - 0,7 MPa)

#### **Discharge Volume Per Cycle**

Rubber diaphragm: 4,25 liters PTFE diaphragm: 2,61 liters

#### **Maximum Cycles Per Minute**

Rubber diaphragm: 146 PTFE diaphragm: 220

#### **Maximum Size Solid**

8,0 mm (5/16")

#### Maximum Dry Suction Lift

Rubber-fitted pump capability: 5,8 m

#### **Air Motor**

Standard: PPG for Polypropylene pumps Standard: Aluminum for all others. Optional: Teflon®-coated Optional for all pumps standard fitted with aluminum motor is

the PPG motor.

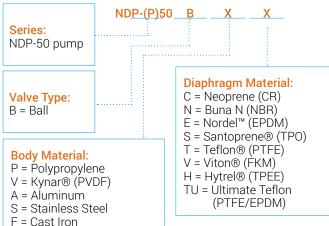
#### Notes:

Hytrel®-fitted pumps include Buna-N wetted o-rings. Santoprene®-fitted pumps include EPDM wetted o-rings. Kynar® (PVDF) pumps:

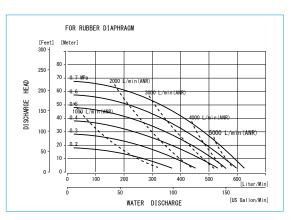
fitted with Santoprene  $\ensuremath{^{\textcircled{\tiny \$}}}$  includes: santoprene balls and PTFE o-rings.

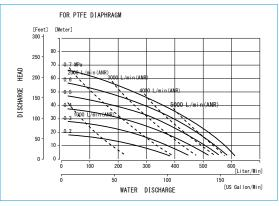
fitted with Hytrel® includes: hytrel balls and PTFE o-rings.

#### Model Number Nomenclature

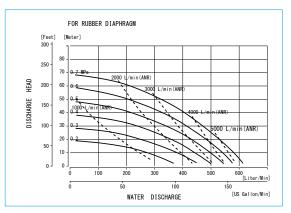


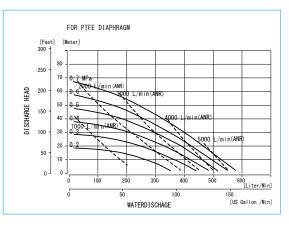
#### Metal pump Performance Curve





#### Plastic Pump Performance Curve





Additional options listed on page 41.

# NDP-80 SERIES

Port Size 3" (80 mm)



NDP-80 Aluminum Dimensions: 522 mm W x 998 mm H Net Wt.: 62,0 kg Shipping Wt.: 77,0 kg



NDP-80 Cast Iron Dimensions: 521 mm W x 984 mm H Net Wt.: 110,0 kg Shipping Wt.: 125,0 kg



NDP-80 Stainless Steel Dimensions: 521 mm W x 984 mm H Net Wt.: 104,0 kg Shipping Wt.: 119,0 kg

NDP-80 Polypropylene Dimensions: 580 mm W x 1044 mm H Net Wt.: 70,0 kg Shipping Wt.: 85,0 kg



### NDP-80 SERIES SPECIFICATIONS

#### **Port Dimensions**

Intake & discharge connection:	
Polypropylene (PPG)	3" 80 mm DN 80 PN 10
Aluminum (ADC-12)	3" 80 mm DN 80 PN 10
(Combi Flange with	tapped 3" 80 mm Female Rc)
Electro-Polished	
Stainless Steel (316)	3" 80 mm DN 80 PN 10
Cast Iron	3" 80 mm Female Rc
Air inlet (incl. ball valve):	3/4" 20 mm Female Rc
Air exhaust (incl. silencer):	1" 25 mm Female Rc
Notes: Flange connections are equivalent to DN 80 PN 10 and JIS 10K 80A and ANSI 150 3	

#### Air Supply Pressure (All Models)

1,4 – 7 Bar (0,14 – 0,7 MPa)

#### **Discharge Volume Per Cycle**

Rubber diaphragm: 8,57 liters PTFE diaphragm: 3,8 liters

#### **Maximum Cycles Per Minute**

Rubber diaphragm: 95 PTFE diaphragm: 160

#### **Maximum Size Solid**

10,0 mm (13/32")

#### **Maximum Dry Suction Lift**

Rubber-fitted pump capability: 5,8 m

#### **Air Motor**

Standard: Aluminum Optional: Teflon®-coated

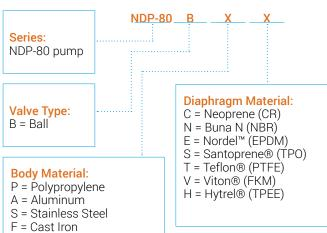
#### Notes:

Hytrel®-fitted pumps include Buna-N wetted o-rings. Santoprene®-fitted pumps include EPDM wetted o-rings. Kynar® (PVDF) pumps:

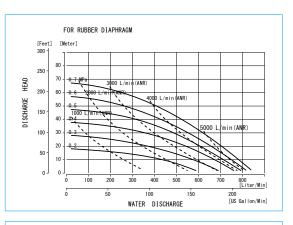
fitted with Santoprene  $\ensuremath{^{\textcircled{\tiny B}}}$  includes: santoprene balls and PTFE o-rings.

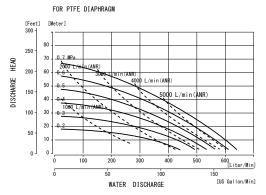
fitted with Hytrel® includes: hytrel balls and PTFE o-rings.

#### **Model Number Nomenclature**

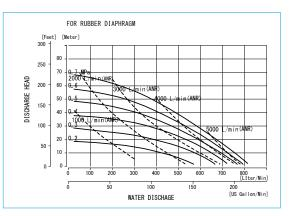


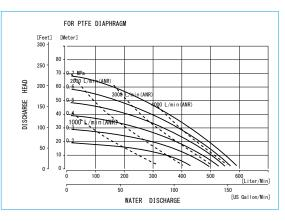
#### Metal Pump Performance Curve





#### Plastic Pump Performance Curve

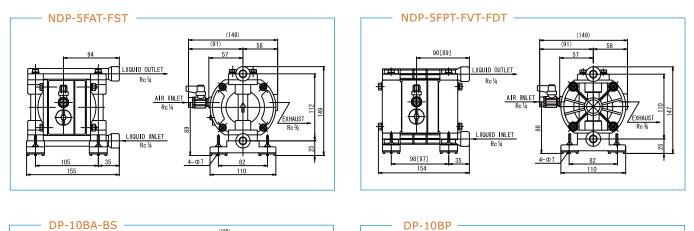




Additional options listed on page 41.

# DIMENSIONAL DRAWINGS

NDP-5, DP-10, NDP-15, NDP-20 and NDP-25 Series



(189)

112

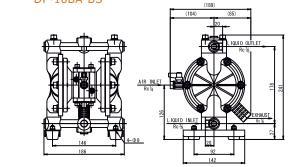
AIR INLET

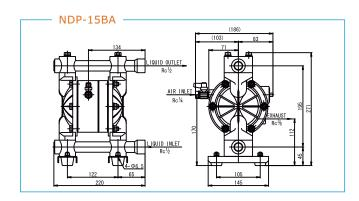
195

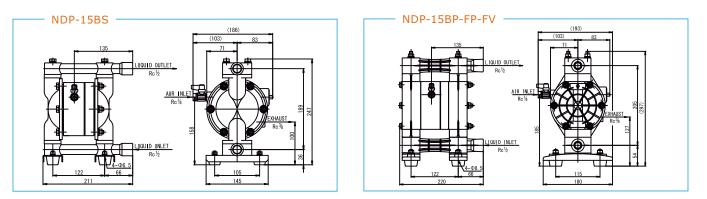
LIQUID INL Rc 36 (85

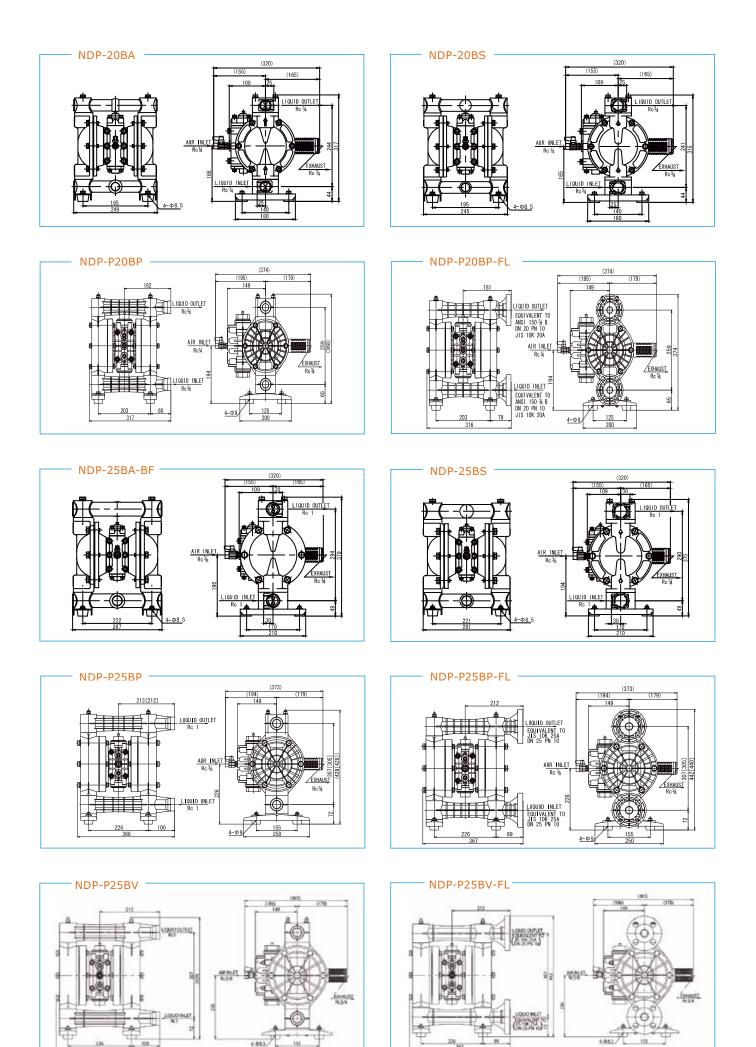
QU

EXHAUS Rc %



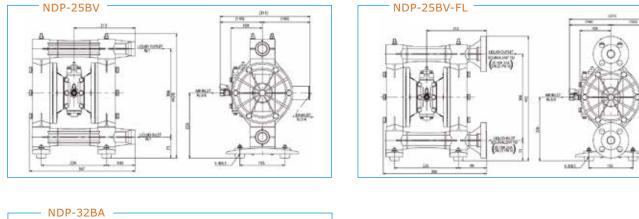


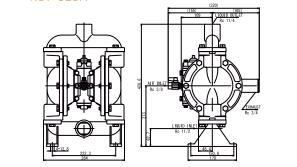


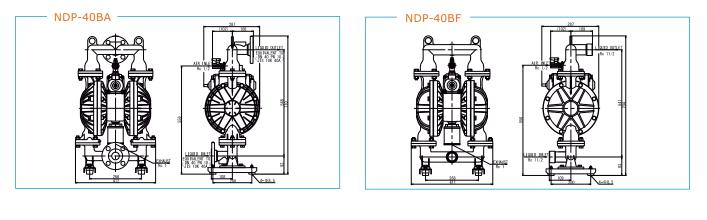


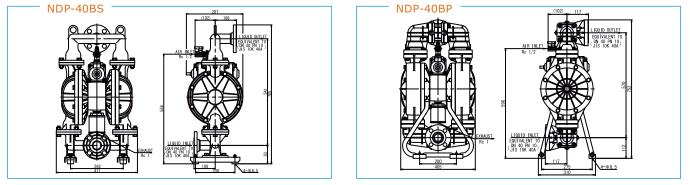
# DIMENSIONAL DRAWINGS

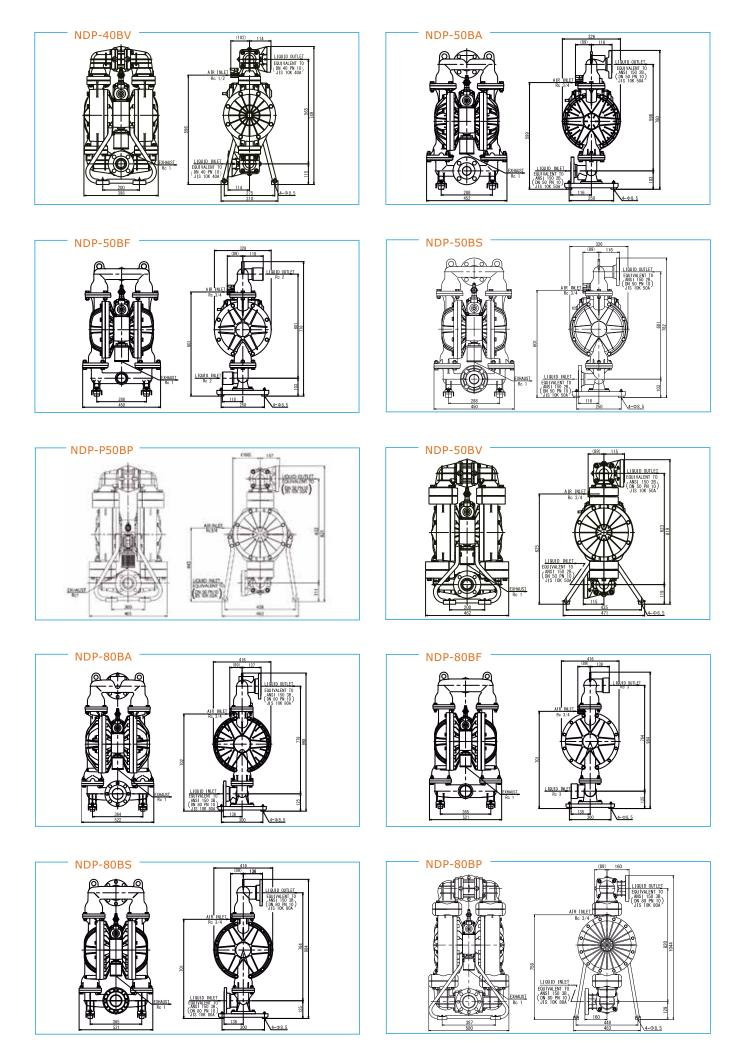
NDP-25, NDP-32, NDP-40, NDP-50 and NDP-80 Series











AIR POWERED PUMP TECHNOLOGY MANUFACTURED IN JAPAN - WWW.YAMADA-EUROPE.COM | 25

# **GLOBAL SERIES**





G15 Aluminum



G15 Polypropylene



**G15 Stainless Steel** 



G15 Kynar





### G15 / G25 GLOBAL SERIES

G15 Global Series 1/2" AODD pumps provide a maximum flow rate of 62 l/min and are available in Aluminum, Stainless Steel (316), Pure Polypropylene and Kynar.

G25 Global Series 1" AODD pumps provide a maximum flow rate of 150 l/min and are available in Aluminum.

We also offer a wide selection of diaphragm materials.

The various combinations of pump housing and diaphragm materials allow to cover a wide range of applications.

Yamada Global Series pumps do not have an independent pilot valve system (less parts) and consume less air versus the competition.

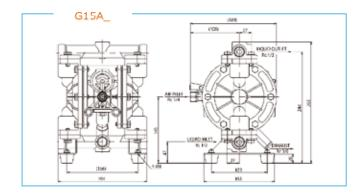
The new G-series pumps utilize our new step spool (S-Spool), which provides stall-free operation.

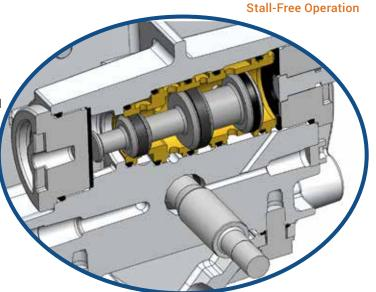
Available with multiport options, these AODD pumps perform extremely well in continuous stop/start operations (dead-head applications) and provide exceptional suction lift.

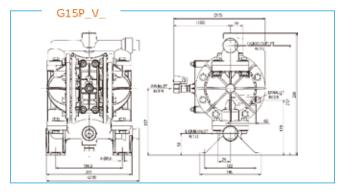
The G-series pumps have fewer removable parts, which makes the maintenance and repair quick, easy and cost-effective.

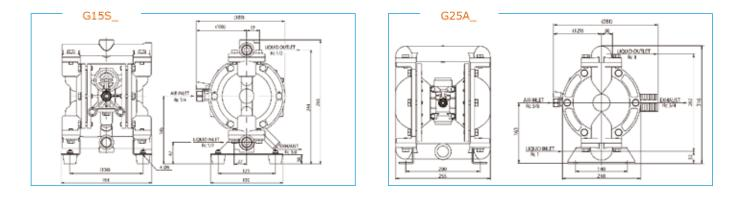
Soon coming: G25 stainless steel and polypropylene G50 aluminum

#### **Dimensional Drawings**









# G15 GLOBAL SERIES

Port Size 1/2" (15 mm)

#### G15 Polypropylene

Dimensions: 218 mm W x 286 mm H Net Wt.: 2,6 kg Shipping Wt.: 3,6 kg





G15 Stainless Steel Dimensions: 195 mm W x 265 mm H Net Wt.: 8,2 kg Shipping Wt.: 9,3 kg



G15 Aluminum Dimensions: 195 mm W x 265 mm H Net Wt.: 5,4 kg Shipping Wt.: 6,4 kg

#### G15 Kynar

Dimensions: 218 mm W x 286 mm H Net Wt.: 3,5 kg Shipping Wt.: 4,6 kg



### G15 GLOBAL SERIES SPECIFICATIONS

#### **Port Dimensions**

Intake & discharge connection:	1/2" Female Rc
Air inlet (incl. ball valve):	1/4" Female Rc
Air exhaust (incl. silencer):	3/8" Female Rc

Air Supply Pressure (All Models) 2 – 7 Bar

#### **Discharge Volume Per Cycle**

Rubber diaphragm: 170 cc PTFE diaphragm: 158 cc

#### **Maximum Cycles Per Minute**

Rubber diaphragm: 350 PTFE diaphragm: 364

#### **Maximum Size Solid**

1 mm (1/32")

#### **Maximum Dry Suction Lift**

Rubber-fitted pump capability: up to 4,5 m PTFE-fitted pump capability: up to 3,5 m

#### **Air Motor**

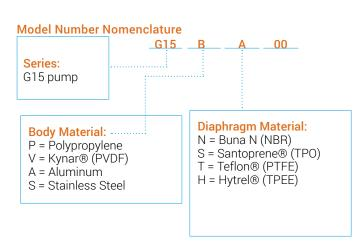
Aluminum air motor standard

#### Maximum Liquid Temperature\*

Diaphragm material:	Temperature:
Buna N / Santoprene® (TPO)	82°C
PTFE	100°C
* The maximum liquid temperature for metal pumps is	

determined by the elastomer (diaphragm material).

The G15 series metal pumps are perfect for spraying and dispensing applications, particularly when on and off cycling reliability is critical. Utilizing our new Step Stool (S-spool), the G15 uses up to 30% less air than the competition. Maintenance friendly with fewer parts.

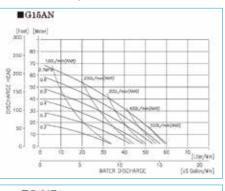


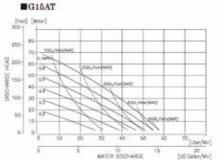
#### Note:

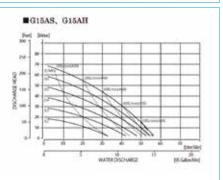
G serie always includes ball valves

Santoprene® fitted pumps include EPDM wetted o-rings. Hytrel® fitted pumps include NBR o-rings

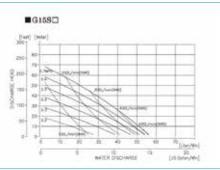
#### **Aluminum Pump Performance Curve**



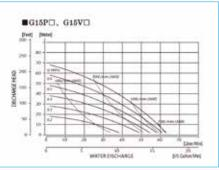




#### Stainless Steel Pump Performance Curve



#### Polypropylene and PVDF Pump Performance Curve







G25 Aluminum Dimensions: 255 mm W x 316 mm H Net Wt.: 9,2 kg Shipping Wt.: 10,2 kg

### G25 GLOBAL SERIES SPECIFICATIONS

#### **Port Dimensions**

Intake & discharge connection:	
Aluminum (ADC-12)	1" Female Rc
Air inlet (incl. ball valve):	3/8" Female Rc
Air exhaust (incl. silencer):	3/4" Female Rc

#### Air Supply Pressure (All Models)

2 – 7 Bar

#### Discharge Volume Per Cycle

Rubber diaphragm: 598 cc PTFE diaphragm: 446 cc

#### Maximum Cycles Per Minute

Rubber diaphragm: 253 PTFE diaphragm: 297

#### Maximum Size Solid

3 mm (1/8")

#### **Maximum Dry Suction Lift**

Rubber-fitted pump capability: up to 4,5 m PTFE-fitted pump capability: up to 3,5 m

#### Air Motor

Aluminum air motor standard on metal pumps

#### Valve Type

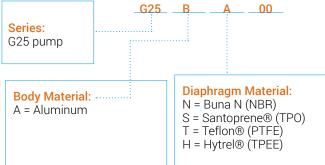
Ball

#### Maximum Liquid Temperature\*

Diaphragm material:	Temperature:
Buna N	82°C
Hytrel ® (TPEE)	120°C
Santoprene® (TPO)	100°C
PTFE	100°C
* The maximum liquid temperature for metal pumi	os is

determined by the elastomer (diaphragm material).

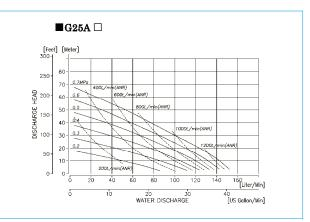
#### Model Number Nomenclature

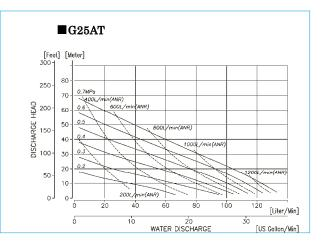


Note:

G serie always includes ball valves Santoprene® fitted pumps include EPDM wetted o-rings. Hytrel® fitted pumps include NBR o-rings

#### **Performance Curve**









Model NDP-25 HP

Model NDP-40 HP

Model NDP-5FPT-Z



Model NDP-15BA.-Z

Model NDP-20BA.-I



Model NDP-15FP-Z



### Optional:

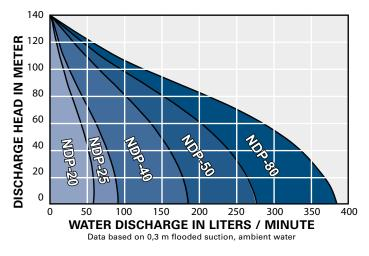
1" Rc inlet & outlet side ports. Available for aluminum 20 pumps only.

### HIGH PRESSURE 2:1

**2:1 Ratio High Pressure Pumps** are designed for applications when a maximum 7 Bar operating pressure is insufficient to overcome system requirements. The flow rate is roughly half of the equivalent size pump output, though a maximum discharge pressure of 13 Bar can be achieved with only 7 Bar air inlet pressure supplied. The 2:1 discharge ratio is achieved by applying air pressure to the surface area of both diaphragms, doubling the discharge output.

Port sizes: 3/4"–3" Construction Capacity: 1 to 378 l/min Stainless Steel, Cast Iron or Aluminum wetted materials

Controls: No elaborate bypass, relief valves, or complicated controls required. Excellent pressure retention.



### MANIFOLD OPTIONS

Many Yamada pumps come with a variety of multi manifold options offering the user various process solutions. Some options available are 2 in 1 out, 2 in 2 out, 1 in 2 out, vertical middle or side inlets etc. For more information on manifold options please contact Yamada or your local distributor.

Port sizes:	1/4", 3/8", 1/2", 3/4" and 1"
Construction	Polypropylene Aluminium or Stainless Steel
Modes of operation	1/4", 3/8", 1/2", 3/4" and 1"
Construction	Stainless Steel, Cast Iron or Aluminum wetted materials



**XDP Series Pump** 



The Xtreme Duty Pro<sup>™</sup> XDP is designed for use in process type applications including filter press, high pressure, extended deadheading, long runs of discharge pipe and where air consumption is critical.

Air power is conserved by actuating the air valve using a mechanical linkage instead of relying on air pressure. Air power is reduced by 20% vs. A standard air-actuated valve providing more pressure to drive the diaphragm assembly.

Available in 1-1/2", 2" and 3" port sizes, these pumps are built on the liquid platform of a standard NDP Series pump, but with the world's only mechanically-actuated air motor.

Xtreme Duty Pro<sup>™</sup> XDP pumps are capable of running on air pressure equivalents as high as 9 Bar or as low as 0,4 Bar and provide the same liquid side performance as the NDP Series pumps.

For additional information, product literature, and drawings please visit www.yamada-europe.com or contact your local Yamada distributor.

### POWDER PUMPS

Yamada® Powder Pumps were specifically designed to move bulk solids more effec-tively throughout your process. They are a cost effective replacement for Augers and Conveyors and eliminate unsafe and labor intensive means of moving bulk powders. These heavy duty pumps consistently transfer finegrained (100um or finer), low bulk density (70 to 700kg / m<sup>3</sup>), dry powders in a dust-free operation.

Port sizes	1", 1-1/2", 2", or 3"
Construction	Aluminum, Cast Iron, or Stainless Steel
Diaphragms	CR, NBR

	Max. discharge volume
NDP-25	Approx. 200kg/hr
NDP-40	Approx. 500kg/hr
NDP-50	Approx. 1000kg/hr
NDP-80	Approx. 1500kg/hr

Extra options: Reinforced center rod with bolted diaphragms Y-manifold to optimize the flow



Model BH-3

**Options** 

#### Drum Pumps 3/8", 1/2", & 3/4" Port Sizes





FDA-Compliant Drum Pumps are available. Please consult the factory for details.

### DRUM PUMPS

Yamada AODD Pumps have distinct design advantages, making them versatile and cost effective drum pumps. Models are available in Polypropylene, Aluminum and

Stainless Steel. Drum pumps are available in 3/8", 1/2", and 3/4" port sizes

with flow rates up to 105 l/min.

Refer to DP-10 & NDP-20 technical information for additional performance data. Use applicable NDP nomenclature adding a "D" at the end of the model number. Other sizes and materials are available, consult Yamada.

For the G-series the drum kits are available to transform the pump into the drum pump.

#### Port Dimensions

Intake & discharge connection:	
Aluminum (ADC-12) Includes Aluminum Male Rc Bung adapter and suction pipe	3/8", 1/2" or 3/4" Female Rc
Stainless Steel (316) Includes Stainless Steel Male Rc Bung adapter and suction pipe	3/8", 1/2" or 3/4" Female Rc
Polypropylene (PPG) Includes PVC suction pipe, elbow, & Bung adapter (PPG also avail.)	1/2" or 3/4" Female Rc
Drum inlet connection	2" Bung



**G15 DRUM PUMP** 

### DRUM KITS G-SERIE

The G-series pumps are not available as drum pumps, however Yamada has created a solution in the form of drum kits to convert the G15 Polypropylene and Aluminum pump into a drum pump.

These kits contain all the necessary parts (like bung lock, pipe, bushing, base plate or manifold) to convert a standard pump into a drum pump. The rebuilding process is simple and can be easily done by end users.

\*Drum kits are also available for the following NDP-series pumps: NDP-15-series, NDP-P20BP-series, DP-10BS-series. These pumps are not available as drum pumps anymore. That is why we offer a drum kit solutions for those mentioned above.



**FDA Compliant 316 Stainless Steel** 

### FDA COMPLIANT PUMPS

Yamada FDA compliant pumps are specifically designed for Food, Pharmaceutical & Cosmetic industries where 3A or USDA standards are not required.

Pumps include 316 Stainless Steel wetted components with passivated satin finish, teflon coated air motor, sanitary tri-clamp fittings, and FDA compliant elastomers: Hytrel®, EPDM, PTFE, PTFE coated Aluminum motor for sizes 10, 40, 50 and 80. PPS motor for sizes 5 and 15. PPG motor for sizes 20 and 25.

Eight sizes from 3/4" to 4" sanitary clamp connections

Flow ranges from 1 - 800 l/min

Air pressures ranging from 1,4 to 7 Bar

Air motor: Aluminum Epoxy®-coated DP-10, NDP-40/50/80 Ryton NDP-5-15 Polypropylene (PPG) NDP-20/25 PTFE coating for aluminum motor is possible as an option.

Finish

Note:

FDA Series pumps are constructed with oversized sanitary ports.

Interior mechanical polish available

on most models. Consult Yamada

### ELECTRICAL CONTROLLED SERIES DM(B)(X)

Accurate flow control and measurement options. Less parts and extended life expectancy of moving parts including diaphragms. Low pressure movement (from 0,7Bar) is possible in some cases. Unmatched start stop reliability, remote monitoring and control. Variable pump speed control. And many more.

Yamada's range of electrical controlled pumps with direct mounted 5/3 solenoid valves 24V DC are specially designed for process applications which require metering, batching or variable of constant flow control. These pumps offer extreme operation reliability, parts life time and a perfect balanced energy consumption. They are well suited to intense process applications. All DM(B)(X) pumps are operated through a locally positioned or remote PLC device (sold separately) and are available beside standard also as ATEX (X) approved in combination with the conductive pump materials such as metals, Kynar (PVDF) or Acetal.



Up till the NDP series 25, Yamada offers standard a DMB motor. The motor is specially prepared for direct mounting of the solenoid valves. The motors of NDP-5, 10 and 15 are made of a conductive plastic, which means they are suitable for an ATEX environment in combination with ATEX coils. For series 20, 23, 25 and 32 Yamada offers an aluminum DMB motor which of course can be protected with the well known high quality PTFE coating Yamada offers.

For series DP-10 and NDP-40, 50 and 80 we use special adaptor plates to mount the 5/3 solenoids, replacing the standard pneumatic valve house.

Al pumps can be combined with a sensor for center rod movement detection, stroke or cycle counting, sensor shifting or in extreme situations for calibration. With cycle length calibration a PLC is able to use just a certain percentage of the cycle movement for fine dosing.

For more information, please contact Yamada or your local distributor. AIR POWERED PUMP TECHNOLOGY MANUFACTURED IN JAPAN - WWW.YAMADA-EUROPE.COM 35



**FRL-UNITS** 

### **FRL-UNITS**

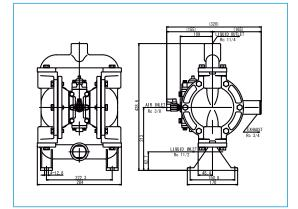
Filter regulators provide precise air inlet pressure control and help optimizing pump performance and efficiency. FR-units protect pump diaphragms against excessive pressure. Besides that FR-unit filters the air and prevents airline contaminants from reaching your pump, providing a longer lifetime for the pump internals. For every pump size Yamada offers a special selected filter regulator for optimal performance.

Yamada NDP-series do not require lubrication, however for highly dry air applications all FR-units are available as FRL-unit. FRL-unit provides additional lubrication to the pump.

Features:

- Particle removal to 5 micron
- Analog pressure gauge
- "Locking" pressure control
- Automatic drain
- Mounting bracket
- ATEX conform





### NDP-32 SERIE

The NDP-32 series is a compact, lightweight and easily portable pump with a 1-1/2" liquid inlet and a 1-1/4" vertical outlet. This model corresponds in both footprint dimensions, body size and outlet positions to many pumps used in the marine, oil & gas and mining applications throughout the world. This size pump is often used for waste water or sump / mine dewatering applications and has the ability to pump solid laden slurry solutions. The body is in aluminium with Buna-N diaphragms however can also be prepared with other materials if required. Due to the dimensional standardization it is possible to carryout hard piped pump changeovers without having to modify the piping or system configuration.

Pump model is available in aluminum

Inlet 1-1/2" NPT Outlet 1-1/4" RC \*

Air supply pressure 1,4 - 7 Bar

\* NPT connection is also possible as an option.



### CONNECTION TYPES

For Yamada pumps we offer several connection types. Standard threaded connection at Yamada Europe is the RCconnection (BSPT).

Other available on request threaded connections are NPT and BSP. Besides that we offer flanged connection options FLG (DIN) or FLGA (ANSI) on request instead of threaded connections. Yamada 2" and 3" Aluminum and Stainless Steel pumps have universal flanged connections, which are equivalent both to DIN and ANSI.

**CONNECTION FLG FLANGE + THREAD** 

**MUFFLERS** 





### MUFFLER OPTIONS

Yamada Europe offers multiple muffler options to reduce the pump's noise level. Yamada's standard muffler range is based on pump sizes and pump materials. Internal mufflers for the pumps up to size NDP-15. Plastic and metal mufflers for pump sizes starting with NDP-20.

Besides of the standard mufflers Yamada also offers:

- High performance muffler, which provides better noise protection and can be used in the extremely contaminated environments.
- Low noise double muffler, which is a good and economical solution for extra noise reduction.
- Speed control muffler, which you can use to adjust the pump speed.











NDP-50FAN



Repair/clean in place design



Only 4 bolts to access

flap valves

Modular Heavy Duty Flap Check Valves







#### Flap Valve Pump designed to pump large solids

The Yamada Flap Valve Pump was designed and engineered to address the problems normally associated with flap valve pumps. I.e. Normally due to severe working conditions, there is often a need to remove a pump from service for repairs, cleaning or parts changeovers.

Based on Yamada field proven NDP series foundation, this pump has all of the features and benefits associated with every Yamada pump.


Ingenious Flap Valve design allows for passage of large solids up to 50 mm

Easy access to valve chambers allows easy maintenance when you need it most without the need to remove the pump from service.

Vented diaphragm chambers serve to alleviate problems associated with trapped air/gas.

### FEATURES AND BENEFITS

- Repair/clean in place design enables quick servicing of pump
- Up to 50 mm solids handling
- Vent ports to alleviate build-up of air/gas in liquid chamber
- Quick removable flap valves
- Top suction, bottom discharge design will not allow solids to settle in pump.
- Fully non lubricated Air-Valve
- Fully bolted construction
- Short stroke design to help improve diaphragm life.
- Outside-Accessible Air Valve
- Modular Pilot valve design
- No dynamic O-rings to replace or repair.







### LIQUID LEVEL CONTROLLER

The Yamada LLC-2Y Liquid Level Controller is a totally pneumatic system designed to automatically start and stop Yamada Air-Powered Double Diaphragm Pumps when the liquid level within a tank, sump, etc. reaches predetermined levels.

An extremely versatile controller, the LLC-2Y can be used in both single and dual pump applications with any size or model Yamada pump. Used in a single pump configuration, it automatically controls either the filling or emptying of a tank or other vessel. When connected to two separate pumps, it will control both the filling and emptying of the tank. This dual pump capability is particularly useful for waste water storage, contaminated water clean up, and other applications where liquids are regularly transferred into and out of a single vessel.

The LLC-2Y consists of a sophisticated air logic control valve housed in an impact-resistant fiberglass reinforced plastic enclosure. As the liquid level within the tank rises or falls, the subtle changes in pressure are transmitted through high and low level dip tubes to the air logic control valve. When the liquid level reaches a predetermined level (tubing is cut in the field to the preferred HIGH and LOW level points), the power valve supplying air pressure to the pump is turned ON or OFF as required.

The LLC-2Y is capable of maintaining liquid levels in virtually any unpressurized vessel. Its liquid level control span ranges from a few inches to dozens of feet. For added convenience, it may be mounted up to 6 meter away from the pump.

### **DRY-RUN DETECTION**

#### DRD-100 Dry-Run Detector

The Yamada DRD-100 detects increases in air volume due to loss of prime or dry-running, and automatically shuts down the pump to prevent excess cycling and increased diaphragm wear.

Extends life of diaphragm

Eliminate air consumption in dry run applications

Prevents air valve from premature failure

Intrinsically safe operation

Supports remote warning systems





Model AD-10

# Equalizes discharge pressure spikes, increasing accuracy. Filter Press/Inline Filters Increases filter efficiency and life by providing a smooth flow. Spraying: Smooth, consistent spray pattern. Filling Eliminates inconsistent filling and splashing.

#### Transfer

**AD Series** 

Metering/Injection/Dosing

Eliminates harmful water hammer, preventing pipe and valve damage. Yamada Pulsation Dampeners incorporate a flowthrough design which keeps solids in suspension, maintaining dampener effectiveness.

PULSATION DAMPENERS

A completely automatic air motor self-relieves if reduction of discharge head condition occurs.

Dampener Model	Fits Pump Models
AD-10	NDP-5, DP-10/15, & NDP-15
AD-25	NDP-20 & NDP-25
AD-40	NDP-40
AD-50	NDP-50 & NDP-80

Dampener Model	Connections
AD-10	3/8" Rc port
AD-25	1" Rc port
AD-40	1-1/2" Rc port
AD-50	2" Rc port

#### Material

Aluminum (ADC-12)	All models
Stainless Steel (316)	All models
Cast Iron	AD-25, AD-40, & AD-50
Polypropylene (PPG)	All models
Kynar® (PVDF)	AD-25, AD-40 & AD-50

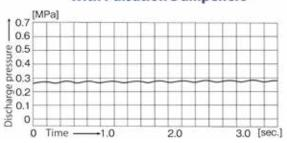
#### Diaphragm

Choice of seven elastomers: Santoprene®, Hytrel®, Buna N, EPDM, Neoprene, Viton® & PTFE

#### **Air Side Coating Options**

Teflon®, or Electroless-Nickel plate air-side

For additional information, product literature, please visit www.yamada-europe.com or contact your local Yamada distributor.

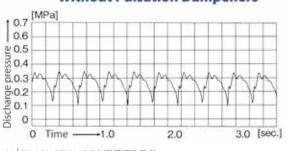






#### Model AD-50

Without Pulsation Dampeners



40 PRODUCT GUIDE **Jamada**®



Model AD-40



#### **Rubber Compounds**

#### Neoprene (CR)

Excellent for non-corrosive abrasive applications. Identification: dull black with no color dot Temperature range: -18°C to 82°C

#### Buna-N (NBR)

Excellent for petroleum based fluids. Identification: black with a red or pink dot Temperature range: -12°C to 82°C

#### Nordel<sup>™</sup> (EPDM)


Excellent for low temperatures, caustics and some acids. FDA Compliant EPDM Material (must be specified). Identification: black with green dot Temperature range: -40°C to 100°C

Temperature range: -40

#### Viton® (FKM)

Excellent for aggressive fluids and high temperature applications. Identification: black with silver or blue dot

Temperature range: -29°C to 120°C



### PUMP DIAPHRAGMS

### What to consider when selecting the proper diaphragm material

- Chemical resistance
- Estimated flex life
- Temperature limitations
- Abrasion resistance
- Cost

Also beside the correct diaphragm, the correct pump material must be selected, being chemical, temperature and abrasive resistant.

#### **Thermoplastic Compounds**

#### Hytrel® (TPEE)

Excellent general-purpose diaphragm for non-corrosive abrasive applications and high-flex life. FDA compliant material. Identification: Tan/Cream Thermoplastic Temperature Range: -18°C to 120°C **Santoprene® (TPO)** Excellent for acids or caustics with a very high flex life. Identification: Black Thermoplastic Temperature Range: -23°C to 100°C **Teflon® (PTFE)** Excellent choice for pumping highly aggressive fluids, including solvents. Identification: White Thermoplastic Temperature Range: 4°C to 100°C

#### Ultimate Teflon bonded Diaphragms TU® (PTFE/EPDM)

This so called high performance easy clean PTFE diaphragm has earned its reputation already in the ink, paint and printing industry for more than 15 years. In this 24/7 industry the diaphragm has proven its reliability. This high flexible PTFE diaphragm has a much better estimated life time compared to standard PTFE diaphragms. Standard diaphragms have thread, nuts and center disks inside the liquid area.

The TU diaphragm has a rod connection only at the air side and an easy to clean liquid surface. This means no ink or paint residue will accumulate behind bolts, center disks etc. which prevents color contamination. Temperature Range: 0°C to 85°C with a short peak load up till max 100°C

\* Please note that excessive inlet pressure or excessive suction lift can shorten diaphragm life. Please consult Yamada for further information.

### MIN/MAX FLUID TEMPERATURE TO PUMP

For metal pumps it is dictated by the elastomer diaphragm material. For the synthetic pumps, it depends.

		Mate	erial 1	emp	- Pro	ces	s temp			Mate	erial temp	- Proc	cess	temp
Pump Material -	Code -	Min °	C - N	lax °C	- Min	°C -	Max °C	Diaphragm Material	- Code -	Min °	C - Max °C	- Min °	C - I	Max °C
Polypropylene								Neoprene (CR)	С	-20	- 82	0	-	70
reinforced (PPG)	BP./FP.	0	-	70	0	-	60	Nordel™ (EPDM)	Е	-20	- 100	0	-	80
Conductive Delrin® (POM)	FDT	-7.5	-	82	0	-	60	Hytrel <sup>®</sup> (TPEE)	Н	-30	- 82	0	-	80
Conductive Kynar® (PVDF)	BV./FV.	-15	-	100	0	-	60	Buna-N (NBR)	Ν	-20	- 82	0	-	70
Teflon <sup>®</sup> (PTFE)	Т	0	-	100	0	-	- 100	Santoprene® (TPO)	S	-20	- 100	0	-	100
								Teflon <sup>®</sup> (PTFE)	Т	0	- 100	0	-	100
								Ultimate Teflon® (TU®)	TU®	-10	- 90	0	-	90

Viton<sup>®</sup> (FKM)

V

-5 - 105

0 - 100



**Teflon® Coating** 

### OPTIONAL COATING ALUMINUM AIR MOTOR

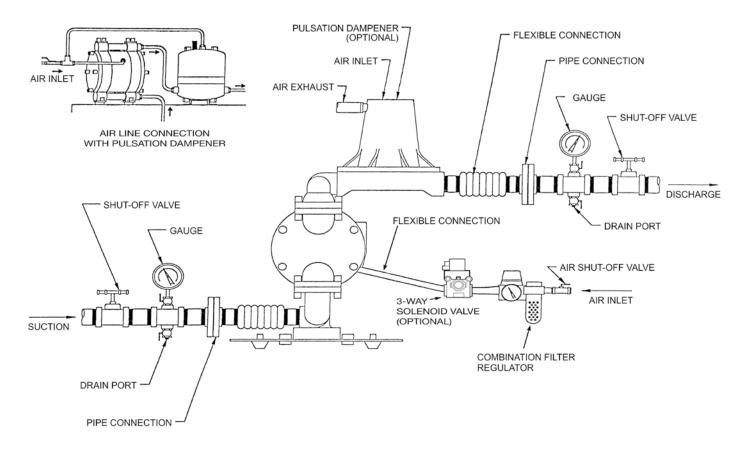
Teflon<sup>®</sup> coating is available for Yamada pumps for two primary reasons:

**Environment:** Pump installation in a chemically aggressive location where material or fumes not compatible with Aluminum may contact the air motor; or

Diaphragm Failure: If properly selected,

the coating will defend the major Aluminum air valve components from the fluid being pumped. For internal and external protection, the four major air motor components are independently coated then assembled.

### IDEAL AIR-POWERED DOUBLE DIAPHRAGM PUMP INSTALLATION



# ADDITIONAL OPTIONS Model Number Nomenclature

Model Number Nomenclature		Special Pumps.
XXX	<b>X XX X X X - X</b>	<ul> <li>BH3: Powder pumps NDP-25 until 80 metal</li> <li>P: Reinforced rod + bolted diaphragms</li> <li>Y: Y-manifold stainless steel NDP-40, 50, 80</li> <li>HP: High pressure 2:1 pump metal 20 until 80</li> <li>D: Drum pump until size 20</li> <li>FDA: FDA compliant series</li> </ul>
		Additional Options
CONNECTION SIZE		Ball Options
CHECK VALVE TYPE		NBR: Ball-N E: Nordel™
BODY MATERIAL		S: Santoprene® T: Teflon® ball
		V: Viton <sup>®</sup> ball
DIAPHRAGM MATERIAL		S1: Stainless steel ball (until size 50) Stainless steel flat (NDP-5/15)
C: CR NEOPRENE E: EPDM NORDEL™ H: TPEE HYTREL N: NBR BUNA-N S: TPO SANTOPRENE® T: PTFE TEFLON®	To properly specify a Yamada pump, the following information is required. - Material to pump - Viscosity - Density	Valve seat Options         T2:       Teflon® (only NDP-40 and 50)         AL2:       Aluminum seat (only NDP-40 and 50)         V2:       Viton®         S2:       Stainless steel machined seat         Combi SUS ball/seat/guide:
TU®: PTFE/EPDM V: FPM VITON®	<ul> <li>Density</li> <li>Particle size</li> <li>Required capacity L/min</li> <li>Corrosive</li> <li>Abrasive</li> </ul>	S3: Stainless steel guide (until size 25) SS: Stainless steel seat + ball (S1 + S2) ST: Stainless steel seat + guide (S2+S3) ST1: S1 + S2 + S3
S: SS316 F: CAST IRON P: PPG D: DELRIN V: PVDF KYNAR T: PTFE TEFLON®	<ul> <li>Temperature</li> <li>Available air pressure</li> <li>Application details like: Diameter, length, height, depth etc. all fluid lines.</li> <li>Yamada sales team and your</li> </ul>	Connection options:I:Split inlet manifold (Double in)O:Split outlet manifold (Double out)Z:Double in and outI, O and Z only until size 25FLG:DN flange connection ≥ size 15
B: BALL VALVE F: FLAT VALVE NDP-5 NDP-15 PLASTIC	distributor are there to help you, choosing the best and most cost effective pump solution.	FLGA: ANSI flange connection ≥ size 15 NPT: NPT female thread connection Air Motor options: XS: PTFE coated aluminum motor
F: FLAP VALVE 50FAN	Yamada®, SolidPRO®, Xtreme Duty Pro <sup>tm</sup> XDP are registered trademarks of Yamada America, Inc	Electrical control options: P2: Proximity sensor
5: 1/4" 12 l/min 10: 3/8" 22 l/min	Hytrel® & Teflon® are a registered trademarks of E.I. du Pont de Nemours	PX: Proximity sensor ATEX RM: Electr. on/off solenoid 24VDC
15: 1/2" 51 l/min	and Company. Kynar® is a registered trademark of	RMX: Electr. on/off solenoid 24VDC ATEX
20: 3/4" 120 l/min 25: 1" 170 l/min 32: (in) 1,5"	Arkema. Nordel™is a registered trademark of Dupont Dow Elastomers.	DM: Full solenoid control 24VDC DMX: Full solenoid control 24VDC ATEX+ (DM(X) DP-10, NDP-P20/P25, 40, (P)50 and 80)
(out)1,25" 190 l/min	Ryton <sup>®</sup> is a registered trademark of Chevron Phillips Chemical Company.	DMB: Full solenoid control 24VDC
40: 1,5" 405 l/min 50: 2" 620 l/min	Santoprene® is a registered trademark of Monsanto Co.	DMBX: Full solenoid control 24VDC ATEX (DMB(X) for NDP-5, 15, 20, 23, 25, 32)
80: 3" 814 l/min	Viton® is a registered trademark of Dupont Performance Elastomers	Q: Leak sensor(s) (Diaphragm rupture)
Motor (option)		Specific options: 1: PTFE O-rings 1S: 1" side connection NDP-20BA
P: PPG motor, size P20, P25 a (=standard all PPG pumps	20, 25 and 50)	N: Special bearing dry air XPS: Extreme duty C-spool NDP-20/25
H: XDP motor, size H40, H50 a		ZA: Aluminum pilot valve NDP-40+50 Accessories options: AP: Abrasion PAD
For more ADD ON options, please or your local distributor.	contact Yamada	J: Speed control muffler
,		L: De-stroke NDP-20 until 80

Special Pumps:





Due to Dutch, European and international trade laws, Yamada-products may require licensing prior to export or re-export. We request that when dealing with Yamada-products that you take the utmost care in ensuring that all required legal procedures are carried out correctly.

Your Local Distributor/Sales & Service Centre:





#### Yamada Europe B.V.

Aquamarijnstraat 50 • 7554 NS Hengelo (OV) • The Netherlands Phone: +31 (0)74-242 2032 • E-mail: sales@yamada-europe.com